

Certificate of Analysis Powered by Confident Cannabis

Sample: 2106DBL0051.5921 METRC Sample:

Strain: Recovery Stick Ordered: 06/03/2021; Sampled: 06/09/2021; Completed: 06/25/2021

RCS-060421

info@musclemx.com











Pesticides

APPROVED

Microbials

Mycotoxins

Heavy Metals

Foreign Matter

Solvents

Terpenes Analyzed by 300.13 GC/FID and GC/MS









mg/unit Total Terpenes	Eucalyptus		Wood	Orange
Compound	LOQ	Mass	Mass	Relative Concentration
	mg/unit	mg/unit	mg/g	1
Eucalyptol	7.813	1755.000	23.400	
y-Terpinene	7.813	292.750	3.903	
δ-Limonene	7.813	279.950	3.733	
p-Cymene	7.813	214.500	2.860	
α-Pinene	7.813	121.300	1.617	
α-Terpinene	7.813	119.950	1.599	
Isopulegol	7.813	50.850	0.678	
Terpinolene	7.813	45.400	0.605	
β-Pinene	7.813	41.800	0.557	
β-Myrcene	7.813	34.700	0.463	
β-Caryophyllene	7.813	25.700	0.343	
Linalool	7.813	24.650	0.329	
trans-Nerolidol	2.735	6.950	0.093	
trans-Ocimene	2.735	3.350	0.045	
α-Bisabolol	7.813	<loq< td=""><td><loq< td=""><td></td></loq<></td></loq<>	<loq< td=""><td></td></loq<>	
α-Humulene	7.813	<loq< td=""><td><loq< td=""><td></td></loq<></td></loq<>	<loq< td=""><td></td></loq<>	
Camphene	7.813	<loq< td=""><td><loq< td=""><td></td></loq<></td></loq<>	<loq< td=""><td></td></loq<>	
Caryophyllene Oxide	7.813	<loq< td=""><td><loq< td=""><td></td></loq<></td></loq<>	<loq< td=""><td></td></loq<>	
cis-Nerolidol	5.078	<loq< td=""><td><loq< td=""><td></td></loq<></td></loq<>	<loq< td=""><td></td></loq<>	
cis-Ocimene	5.078	<loq< td=""><td><loq< td=""><td></td></loq<></td></loq<>	<loq< td=""><td></td></loq<>	
δ-3-Carene	7.813	<loq< td=""><td><loq< td=""><td></td></loq<></td></loq<>	<loq< td=""><td></td></loq<>	
Geraniol	7.813	<loq< td=""><td><loq< td=""><td></td></loq<></td></loq<>	<loq< td=""><td></td></loq<>	
Guaiol	7.813	<loq< td=""><td><loq< td=""><td></td></loq<></td></loq<>	<loq< td=""><td></td></loq<>	

Cannabinoid Relative Concentration

Analyzed by 300.18 UHPLC/PDA

		Not To	ested
8.583 mg/unit	374.281 mg/unit	pH:	NT
Δ 9-THC + Δ 8-THC	CBD	Aw:	NT

382.864 mg/unit **Not Tested Total Cannabinoids** Homogeneity Mass Relative Concentration

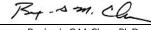
Compound	LOQ	Ividos	IVIASS	Rei
	mg/unit	mg/unit	mg/g	
CBC	4.386	<loq< td=""><td><loq< td=""><td></td></loq<></td></loq<>	<loq< td=""><td></td></loq<>	
CBCa	4.386	<loq< td=""><td><loq< td=""><td></td></loq<></td></loq<>	<loq< td=""><td></td></loq<>	
CBD	4.386	374.281	4.990	N
CBDa	4.386	<loq< td=""><td><loq< td=""><td></td></loq<></td></loq<>	<loq< td=""><td></td></loq<>	
CBDV	4.386	<loq< td=""><td><loq< td=""><td></td></loq<></td></loq<>	<loq< td=""><td></td></loq<>	
CBDVa	4.386	<loq< td=""><td><loq< td=""><td></td></loq<></td></loq<>	<loq< td=""><td></td></loq<>	
CBG	4.386	<loq< td=""><td><loq< td=""><td></td></loq<></td></loq<>	<loq< td=""><td></td></loq<>	
CBGa	4.386	<loq< td=""><td><loq< td=""><td></td></loq<></td></loq<>	<loq< td=""><td></td></loq<>	
CBL	4.386	<loq< td=""><td><loq< td=""><td></td></loq<></td></loq<>	<loq< td=""><td></td></loq<>	
CBN	4.386	<loq< td=""><td><loq< td=""><td></td></loq<></td></loq<>	<loq< td=""><td></td></loq<>	
Δ8-THC	4.386	<loq< td=""><td><loq< td=""><td></td></loq<></td></loq<>	<loq< td=""><td></td></loq<>	
Δ9-THC	4.386	8.583	0.114	1//
THCa	4.386	<loq< td=""><td><loq< td=""><td></td></loq<></td></loq<>	<loq< td=""><td></td></loq<>	
THCV	4.386	<loq< td=""><td><loq< td=""><td></td></loq<></td></loq<>	<loq< td=""><td></td></loq<>	
THCVa	4.386	<l00< td=""><td><l00< td=""><td></td></l00<></td></l00<>	<l00< td=""><td></td></l00<>	

1 Unit = RCS-060421, 75g

Total THC = 0.877 x THC-A + Δ9-THC + Δ8-THC; Total CBD = CBDa * 0.877 + CBD

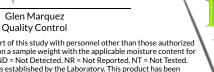














This report is considered highly confidential and the sole property of the customer. DB Labs will not discuss any part of this study with personnel other than those authorized by the client. The results described in this report only apply to the samples analyzed. The reported result is based on a sample weight with the applicable moisture content for that sample. LOQ = Limit of Quantitation. Pesticide LOQ = Instrument Limit of Quantitation, NA = Not Analyzed. ND = Not Detected. NR = Not Reported. NT = Not Tested. PGR = Plant Growth Regulator. Unless otherwise stated all quality control samples performed within specifications established by the Laboratory. This product has been tested by DB Labs, LLC (MME# 61887736101164525768) using valid testing methodologies and a quality system as required by Nevada state law. Edibles are picked up prior to final packaging unless otherwise stated. Values reported relate only to the product tested. The uncertainty of measurement associated with the measurement result reported in this certificate is available from the organization upon request. DB Labs makes no claims as to the efficacy, safety or other risks associated with any detected or non-detected levels of any compounds reported herein. This Certificate shall not be reproduced except in full, without the written approval of DB Labs.



Certificate of Analysis Powered by Confident Cannabis

Sample: 2106DBL0051.5921

Strain: Recovery Stick Ordered: 06/03/2021; Sampled: 06/09/2021; Completed: 06/25/2021

RCS-060421

info@musclemx.com



Pesticides Analyzed by 300.9 LC/MS/MS and GC/MS	S/MS			Pass
Compound	LOQ	Limit	Mass	Status
	PPB	PPB	PPB	
Abamectin	10	200	<loq< td=""><td>Pass</td></loq<>	Pass
Acequinocyl	10	4000	<loq< td=""><td>Pass</td></loq<>	Pass
Bifenazate	10	400	<loq< td=""><td>Pass</td></loq<>	Pass
Bifenthrin	10	100	<loq< td=""><td>Pass</td></loq<>	Pass
Cyfluthrin	10	2000	<loq< td=""><td>Pass</td></loq<>	Pass
Cypermethrin	10	1000	<loq< td=""><td>Pass</td></loq<>	Pass
Daminozide	10	800	<loq< td=""><td>Pass</td></loq<>	Pass
Dimethomorph	10	2000	<loq< td=""><td>Pass</td></loq<>	Pass
Etoxazole	10	400	<loq< td=""><td>Pass</td></loq<>	Pass
Fenhexamid	10	1000	<loq< td=""><td>Pass</td></loq<>	Pass
Flonicamid	10	1000	<loq< td=""><td>Pass</td></loq<>	Pass
Fludioxonil	10	500	<loq< td=""><td>Pass</td></loq<>	Pass
Imidacloprid	10	500	<loq< td=""><td>Pass</td></loq<>	Pass
Myclobutanil	10	400	<loq< td=""><td>Pass</td></loq<>	Pass
Paclobutrazol	10	400	<loq< td=""><td>Pass</td></loq<>	Pass
Piperonyl Butoxide	10	3000	<loq< td=""><td>Pass</td></loq<>	Pass
Pyrethrins	10	2000	<loq< td=""><td>Pass</td></loq<>	Pass
Quintozene	10	800	<loq< td=""><td>Pass</td></loq<>	Pass
Spinetoram	10	1000	<loq< td=""><td>Pass</td></loq<>	Pass
Spinosad	10	1000	<loq< th=""><th>Pass</th></loq<>	Pass
Spirotetramat	10	1000	<loq< td=""><td>Pass</td></loq<>	Pass
Thiamethoxam	10	400	<loq< th=""><th>Pass</th></loq<>	Pass
Trifloxystrobin	10	1000	<loq< th=""><th>Pass</th></loq<>	Pass
Plant Growth Regulators	10	50	<loq< th=""><th>Pass</th></loq<>	Pass

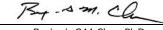
Microbials Analyzed by 300.1 Plating/QPCR				F	Pass
Quantitative Analysis	- 40	LOQ	Limit	Mass	Status
Bile-Tolerant Gram-Negative Bacteria Yeast & Mold		CFU/g 10 10	CFU/g 1000 10000	CFU/g <loq <loq< td=""><td>Pass Pass</td></loq<></loq 	Pass Pass
Qualitative Analysis	Detected	or Not De	tected		Status
E. Coli Salmonella		t Detected t Detected			Pass Pass

Mycotoxins Analyzed by 300.2 Elisa			Not Tested	
Mycotoxin	LOQ	Limit	Mass	Status

Heavy Metals Analyzed by 300.8 ICP/				Pass
Element	LOQ	Limit	Mass	Status
37	PPB	PPB	PPB	
Arsenic	46	2000	<loq< td=""><td>Pass</td></loq<>	Pass
Cadmium	46	820	<loq< td=""><td>Pass</td></loq<>	Pass
Lead	46	1200	<loq< td=""><td>Pass</td></loq<>	Pass
Mercury	46	400	<loq< td=""><td>Pass</td></loq<>	Pass

Residual Solv Analyzed by 300.13 GC				Pass
Compound	LOQ	Limit	Mass	Status
	PPM	PPM	PPM	
Butanes	67	500	<loq< td=""><td>Pass</td></loq<>	Pass
Ethanol	67		<loq< td=""><td>Tested</td></loq<>	Tested
Heptanes	67	500	<loq< td=""><td>Pass</td></loq<>	Pass
Propane	67	500	<loq< td=""><td>Pass</td></loq<>	Pass





Benjamin G.M. Chew, Ph.D. **Laboratory Director**



4439 Polaris Ave Las Vegas, NV (702) 728-5180 www.dblabslv.com

This report is considered highly confidential and the sole property of the customer. DB Labs will not discuss any part of this study with personnel other than those authorized by the client. The results described in this report only apply to the samples analyzed. The reported result is based on a sample weight with the applicable moisture content for that sample. LOQ = Limit of Quantitation. Pesticide LOQ = Instrument Limit of Quantitation, NA = Not Analyzed. ND = Not Detected. NR = Not Reported. NT = Not Tested. PGR = Plant Growth Regulator. Unless otherwise stated all quality control samples performed within specifications established by the Laboratory. This product has been tested by DB Labs, LLC (MME# 61887736101164525768) using valid testing methodologies and a quality system as required by Nevada state law. Edibles are picked up prior to final packaging unless otherwise stated. Values reported relate only to the product tested. The uncertainty of measurement associated with the measurement result reported in this certificate is available from the organization upon request. DB Labs makes no claims as to the efficacy, safety or other risks associated with any detected or non-detected levels of any compounds reported herein. This Certificate shall not be reproduced except in full, without the written approval of DB Labs.